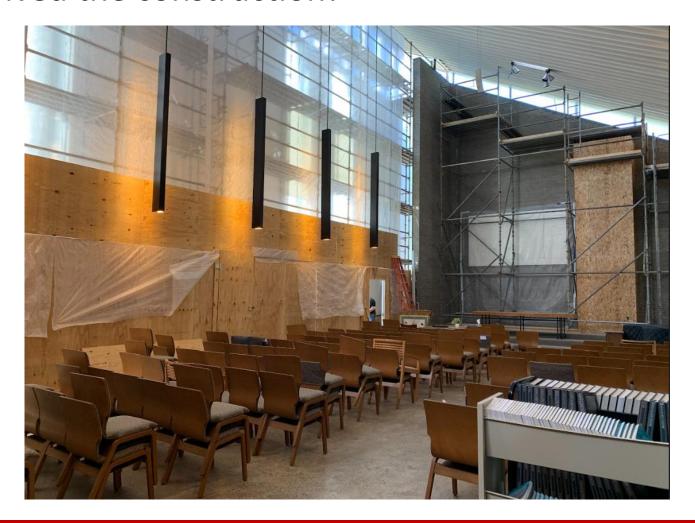


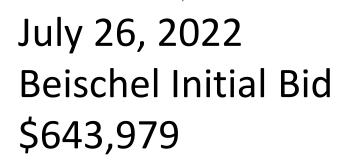
Sanctuary Façade Work Completion

• We survived the construction!





How our Budget has faired over time






How our Budget has faired over time



*Bid was done as a 'Guaranteed Maximum Price'.



How our Budget has fared over time



Final Costing

- Completed Work at \$566,250 represents:
 - \$ 77,729 less than Initial bid with Beischel
 - \$ 52,290 savings from Signed Contract with Beischel
- <u>Significant savings</u> were encountered in Stucco work, Masonry & Concrete.

 No surprises encountered! Thanks to the Comprehensive assessment work done by THP in planning the project

Capital Campaign Update

- Total Pledges to date of \$1,022,958
- We have currently received payments of \$600,351

• Thanks to the generosity of the congregation, we were able to pay for the repairs to the Sanctuary facade without taking out a loan.



Next Steps following the Sanctuary

As a congregation -

- Take a pause to celebrate work done
- Continue to fulfill pledges (and invite new ones) to enable the next phase of work

The team will plan out the next phase of work:

- Review prior Congregational feedback
- Review Renovation Options within the Master Plan & maintenance needs
- Share proposed plan with the Congregation & seek approval



Questions?

